

MODEL 443

SURFACE MOUNT QUARTZ CRYSTAL

A = 10 pF

B = 13 pFC = 16 pF

D = 18 pF

FEATURES

- Standard 3.2mm x 2.5mm Glass Seal Package
- Fundamental Crystal Design
- Frequency Range 12 50 MHz
- Frequency Tolerance, ±20 ppm Standard [other tolerances available]
- Frequency Stability, ±30 ppm Standard [other stabilities available]
- Operating Temperature to -40°C to +85°C
- Tape & Reel Packaging Standard, EIA-481
- RoHS Compliant in Accordance with EU Directive 2011/65/EU
 - Lead-Free Termination Finish
 - Exemption 7(c)-I, Electrical and electronic components containing lead [Pb] in glass



Model 443 is a low cost device used in a wide range of commercial applications including notebooks, computer peripherals, audio visual, Bluetooth and USB interfaces, PDAs, and automotive electronics.

ORDERING INFORMATION



OPERATING TEMPERATURE RANGE $W = 0^{\circ}C \text{ to } +50^{\circ}C$

 $A = -10^{\circ}C \text{ to } +60^{\circ}C$

 $C = -20^{\circ}C \text{ to } +70^{\circ}C \text{ [standard]}$

I = -40°C to +85°C [standard]

FREQUENCY TOLERANCE @ 25°C

STABILITY OVER TEMPERATURE $X = \pm 15 \text{ ppm}^{-1} \qquad 3 = \pm 30 \text{ ppm [std]}$

 $1 = \pm 10 \text{ ppm}$

 $2 = \pm 20 \text{ ppm [standard]}$

 $3 = \pm 30 \text{ ppm}$

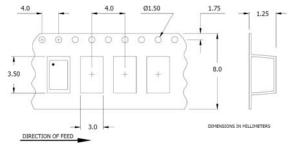
	$2 = \pm 20 \text{ ppm}^2$	$5 = \pm 50 \text{ ppm}$	
--	----------------------------	--------------------------	--

- 1] Only available with temperature range codes "W" and "A".
- 2] Only available with temperature range codes "W", "A" and "C".
- 3] Frequency is recorded with two leading digits before the 'M' and 5 significant digits after the 'M' (including zeros).

Not all performance combinations and frequencies may be available. Contact your local CTS Representative or CTS Customer Service for availability.

PACKAGING INFORMATION [Reference]

Factory may package reels in quantities of 1k pcs. or 3k pcs. Reel size is 180mm.



FREQUENCY IN MHz

M - indicates MHz and decimal point. 3

T = 6 pF

S = Series

E = 20 pF

J = 9 pF

K = 8 pF

L = 12 pF

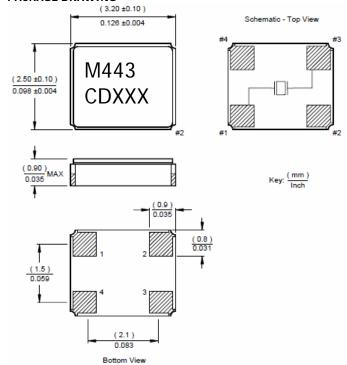


ELECTRICAL CHARACTERISTICS

	PARAMETER	VALUE					
	Frequency Range	12 MHz to 50 MHz					
	Operating Mode	Fundamental					
	Crystal Cut	AT-Cut					
RS	Frequency Tolerance @ +25°C	±10 ppm, ±20 ppm, ±30 ppm					
	Frequency Stability Tolerance	±15 ppm, ±20 ppm					
JE.	(Operating Temperature Range, Referenced to 25°C Reading)	± 30 ppm, ± 50 ppm					
PARAMETE	Operating Temperature Ranges	0°C to +50°C	-10°C to +60°C				
AR	Operating remperature kanges	-20°C to +70°C	-40°C to +85°C				
		12 MHz - < 13 MHz	100 Ohms				
CAL	Equivalent Series Resistance [Maximum]	13 MHz - < 20 MHz	80 Ohms				
RIC		20 MHz - < 48 MHz	60 Ohms				
CTR	Load Capacitance or Resonance Mode	See Ordering Information					
Щ	Shunt Capacitance (C ₀)	5.0 pF Typical, 7.0 pF Maximum					
딥	Drive Level	10 μW Typ., 100 μW Max.					
	Aging @ +25°C	±3 ppm/yr Typical					
	Insulation Resistance	500M Ohms @ DC 100V					
	Storage Temperature Range	-40°C to +85°C					

MECHANICAL SPECIFICATIONS

PACKAGE DRAWING



MARKING INFORMATION

- 1. M443 CTS Model Series.
- 2. C CTS.
- 3. D Date code. See Table I for codes.
- 4. XXX Frequency code. Reference CTS document 016-1454-01.

NOTES

- Complete CTS part number, frequency value, date code and manufacturing site code information must appear on reel and carton labels.
- Termination pads (e4); barrier plating is nickel [Ni] with gold [Au] flash plate.
- Reflow conditions per JEDEC J-STD-020; 260°C maximum, 10 seconds.
- 4. MSL = 1.

SUGGESTED SOLDER PAD GEOMETRY

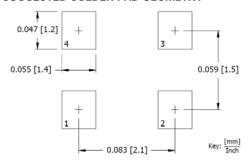


TABLE I - DATE CODE

			JAN	FEB	MAR	APR	MAY	JUN	JUL	AUG	SEP	ост	NOV	DEC		
	YEAR			JAN	FEB	IVIAK	AFK	IVIAT	JUN	JUL	AUG	SLF	001	NOV	DEC	
2001	2005	2009	2013	2017	Α	В	С	D	E	F	G	Н	J	K	L	М
2002	2006	2010	2014	2018	N	Р	Q	R	S	Т	U	V	W	Х	Υ	Z
2003	2007	2011	2015	2019	а	b	С	d	е	f	g	h	j	k		m
2004	2008	2012	2016	2020	n	р	q	r	S	t	u	V	W	х	у	Z