

Product Features

- 1. High precision and high frequency stability
- 2. Excellent thermal coupling between thermistor and crystal
- 3. Application in mobile communication
- 4. RoHS and REACH Compliant , Pb-free , Halogen-free
- 5. Industry Standard Package: 2.0*1.6*0.65 mm (OY Series)

Application:

- Smart phone
- Modem
- GPS









Test condition

Ambient temperature : 25 ± 5 °C Relative humidity : $40\% \sim 70\%$

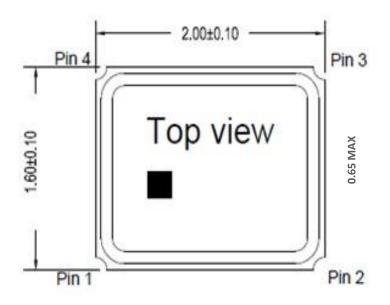
• Table 1 . Electrical Specifications

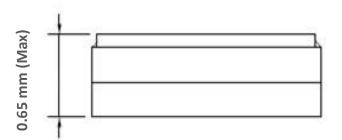
Parameters	Symbol	Min.	Тур.	Max.	Units	Notes
Nominal Frequency	F	19.2 , 26 , 38.4			MHz	
Frequency Tolerance	FT	± 10		ppm	@25°C±3°C	
Frequency Stability Over Operating Temp. Range (Reference 25℃)	ST	± 12			ppm	@-30~85°C
Operating Temperature	Topr	-30	25	85	°C	
Load Capacitance	CL	7,8 or specify			pF	
Drive Level	DL	-	100	200	uW	
Equivalent Series Resistance	ESR	-	-	80	Ohm	19.2MHz
		-	-	50		26 ` 38.4MHz
Aging	-	± 0.7			ppm	1st Year
Thermistor Resistance (25 °C)	-	100k ± 1%			Ohm	
B-Constant (25-50 ℃)	-	4250 ± 1%			К	The B constant is calculated using the zero-power resistance values measured at 25°C and 50°C

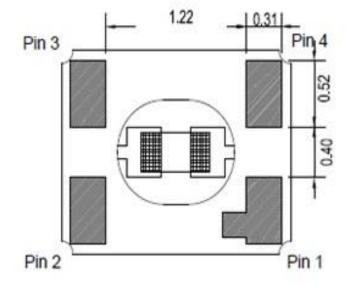
Note: The table shows common spec. if you have special spec. requirement, please feel free to contact our salesperson.



■ DIMENSIONS (Unit: mm)







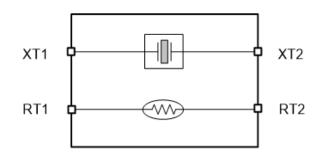
PIN FUNCTION

	Symbol	Function	
Pin 1	XT1	XTAL Terminal 1	
Pin 2	RT2	Thermistor Terminal 2	
Pin 3	XT2	XTAL Terminal 2	
Pin 4	RT1	Thermistor Terminal 1	

Note:

Pin 2 is connected to the metal lid and thermistor Pin 4 is connected to the thermistor only

■ BLOCK DIAGRAM



Note: RT2 shall be connected to GND is recommended

■ SUGGESTED LAYOUT

